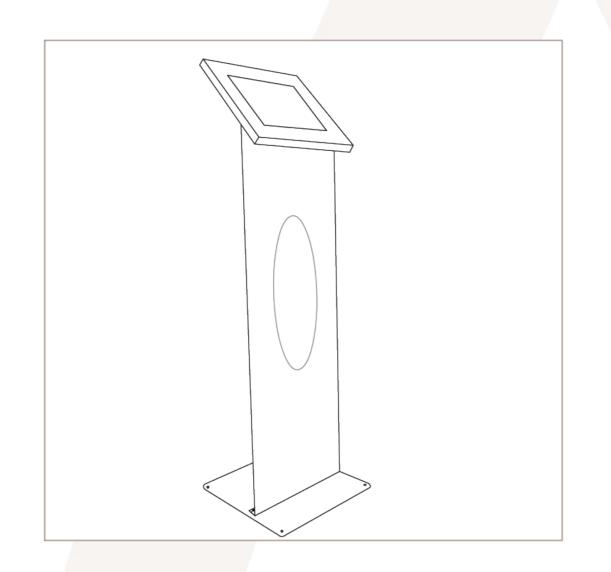
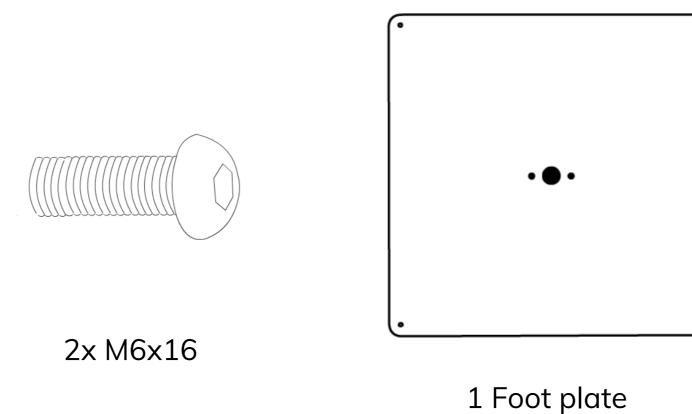
## Display Stand

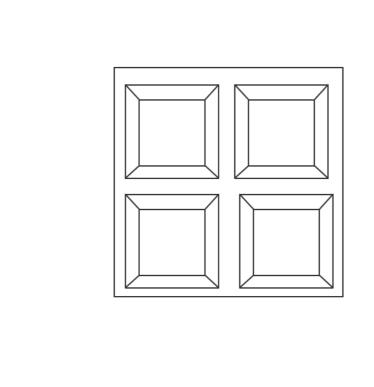




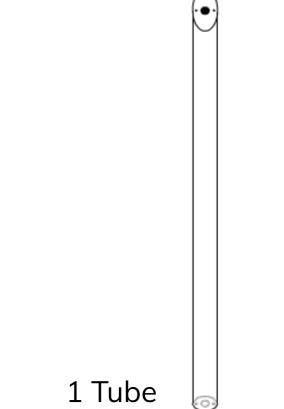
- Place floor bumpers underneath the foot plate
- Place the display on a soft surface and fit the tube against the holes according to the direction of the tube and plate ends.
- Fit the footplate against the straight side of the tube and display and mount with 2x M6
- Place the display stand in an upright position
- Consult the manual of the casing about the mounting instructions of that particular model
- Mount the tablet according the manual through the holes in the display plate to the tube


## Content







4 Bumpers





## Necessities





NOTE: Use a soft underlayment during assembly to avoid damage



